

DARTBROOK COMMUNITY CONSULTATIVE COMMITTEE

11 August 2015

CONFIDENTIAL



AGENDA

- 1 Opening and Apologies
- **2** Declaration of Pecuniary Interest
- 3 Correspondence
- **4 Confirmation of previous Minutes**
- **5** Business Arising
- **6 Complaints Summary**

7 General Business

- Environmental Monitoring
- Exploration Programme
- Current & Ongoing issues
- Action from previous minutes

8 Other Business

- EPA's Air Quality Monitoring network
- Other

9 Next Meeting

10 Meeting Close

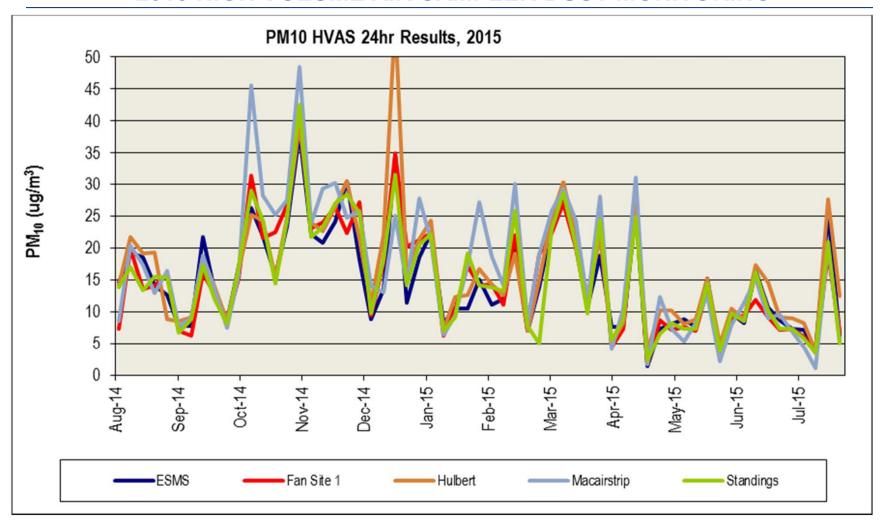


GENERAL BUSINESS - MONITORING

- Rehabilitation & Biodiversity completed
- **High Volume Air Sampling**
- **Dust Deposition**
- **■** Dust Isopleth
- Surface Water Hunter River Salinity
- Surface Water Dart Brook Salinity
- Rainfall



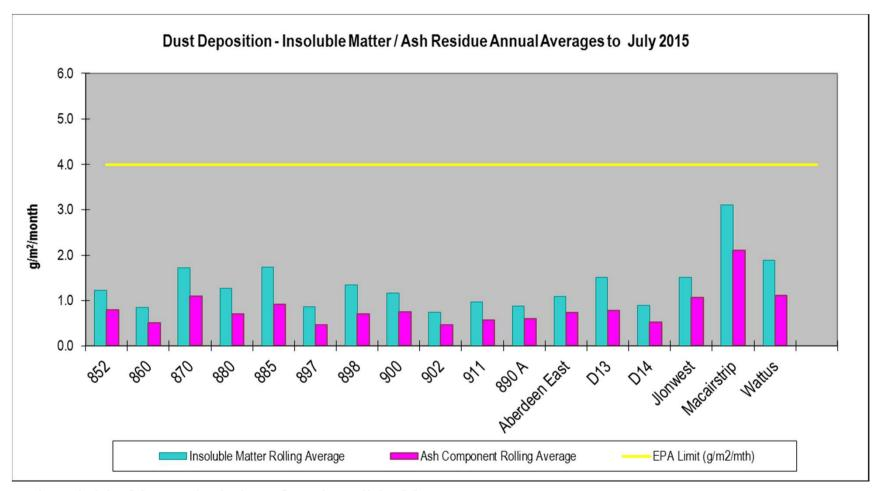
2015 HIGH VOLUME AIR SAMPLER DUST MONITORING



PM10 (Particulate Matter <10µm) NEPC guideline limit is 50ug/m³



DEPOSITIONAL DUST MONITORING.



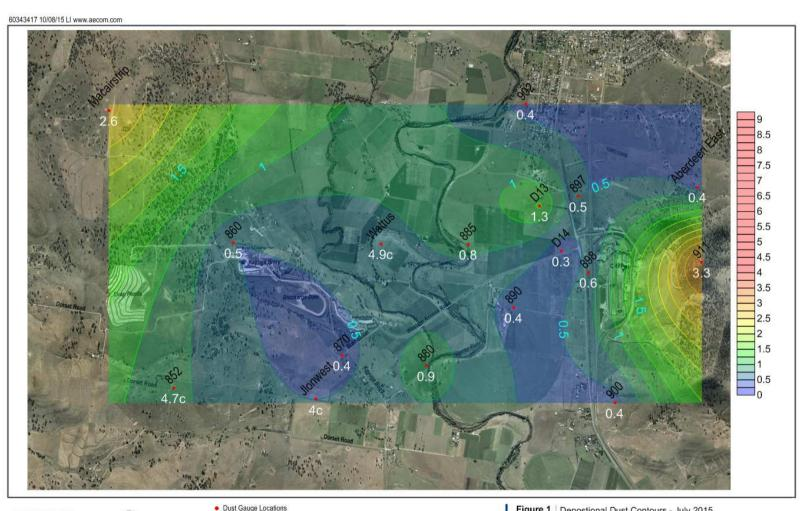
Insoluble Matter is Ash + Combustible Matter

Ash is more representative of dust component, remainder is typically organic matter (e.g. insects)

Annual average below limit of 4g/m2/month at all sites



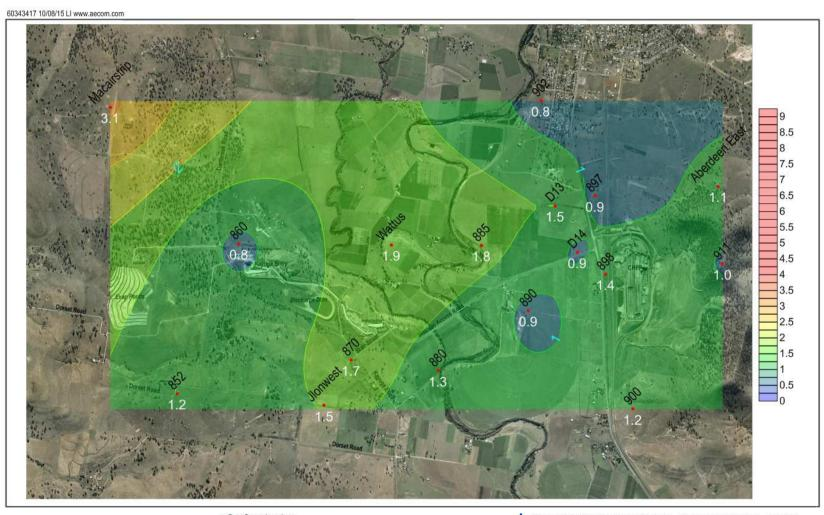
DUST ISOPLETH FOR JULY 2015







DUST ISOPLETH FOR ANNUAL AVERAGE JULY 2015







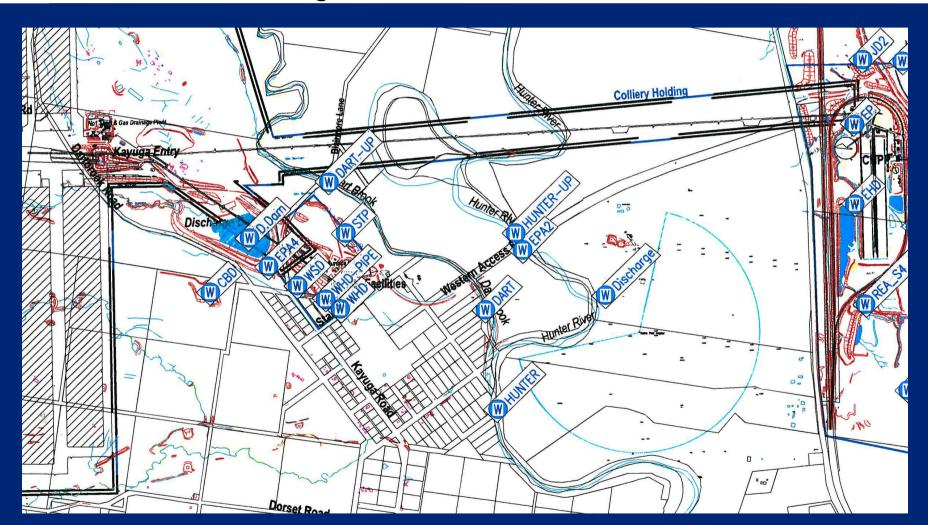
 Dust Gauge Locations
Dust Deposition Contours Units:g/m².month

Figure 2 Depositional Dust Contours - Rolling Annual Average, July 2015

Anglo Coal - Dartbrook Monthly Environmental Monitoring Report Aberdeen NSW

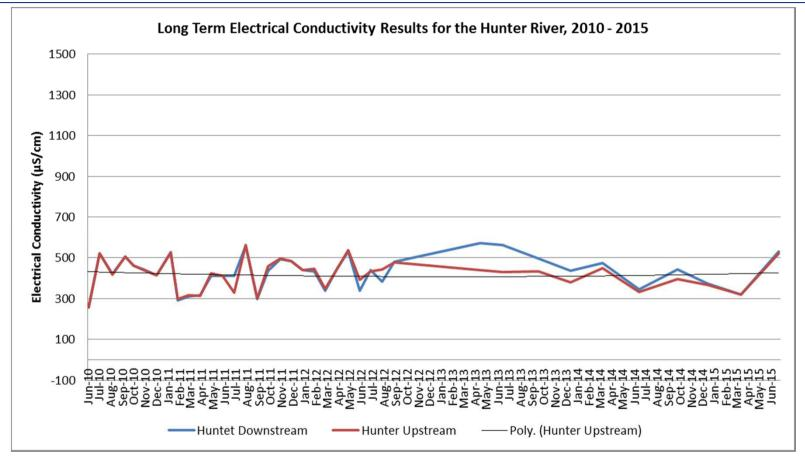


Surface water monitoring locations extract





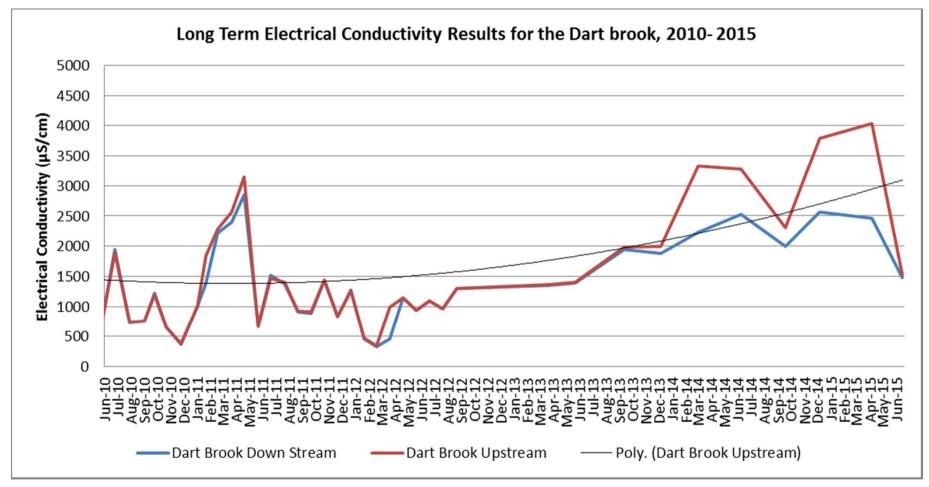
SURFACE WATER SALINITY – HUNTER RIVER



- Electrical Conductivity reducing marginal difference between Hunter River sites upstream and downstream of the Mine
- Rationalised to three monthly sampling and analysis



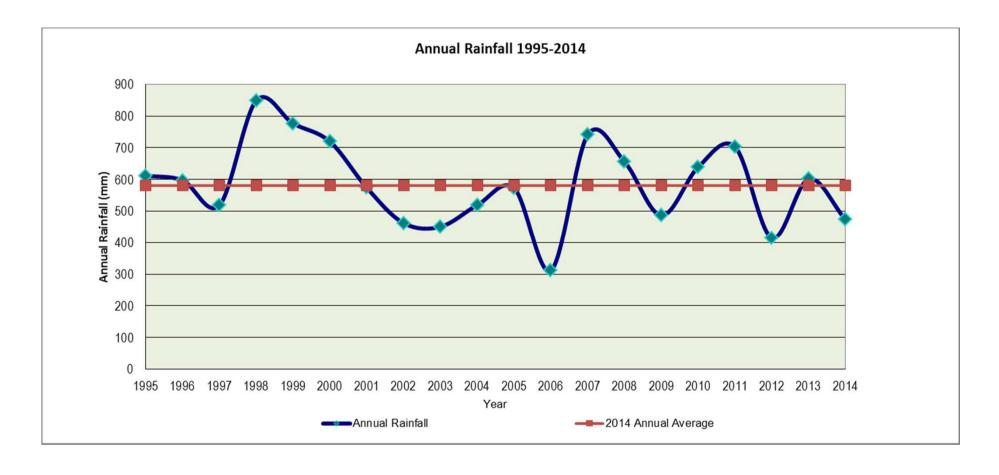
SURFACE WATER SALINITY – DART BROOK



■ Electrical Conductivity – Upstream EC fluctuates with flow rates (influenced by rainfall) and downstream EC may be influenced by Hunter River flows.



METEOROLOGICAL DATA – life of mine annual average rainfall

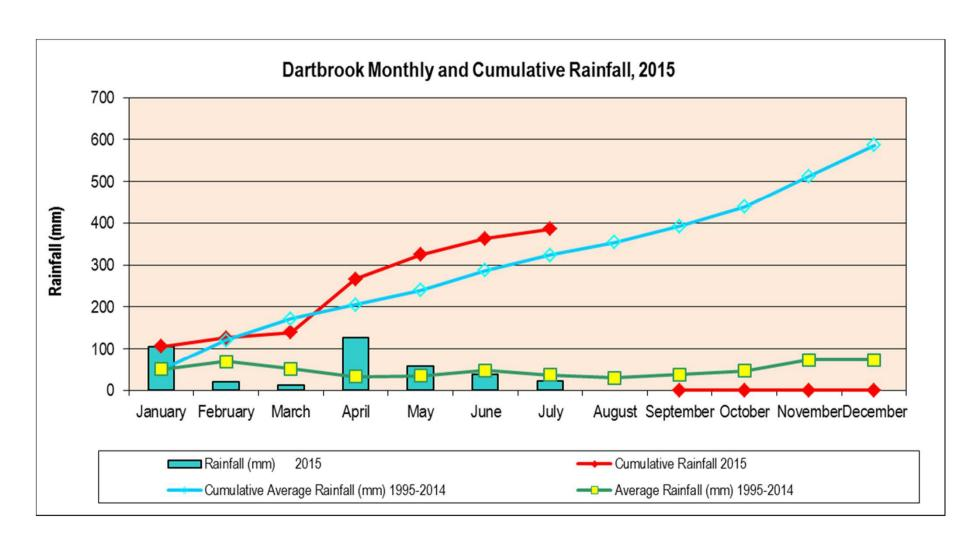


1995 – 2013 average = 584mm

2014 = 473mm which was 112mm below annual average



METEOROLOGICAL DATA





GENERAL BUSINESS - DARTBROOK ACTIVITIES

- Exploration Nil since last meeting. Lodge EL 4574 Environmental Management Report in June. Working on A 256 EMR for lodgement August
- Projects Prefeasibility still suspended indefinitely.
- Care and Maintenance
- Rural Lands Ongoing
- Regulatory Ongoing
- Community Ongoing



DARTBROOK CARE & MAINTENANCE – Rural Lands





DARTBROOK CARE & MAINTENANCE - Rural

- Pig & Roo control program continues. 2015 YTD 51 Roos. (NPWS licensed 300) & 29 pigs
- Combined Local Land Services coordinated Dog baiting programme.






DARTBROOK CARE & MAINTENANCE – Regulatory

- HRSTS Annual Return lodged.
- > Sustainable grazing demonstration ongoing with regular weigh ins.
- **▶** BCO and UGM Internal Compliance Audits in compliance.
- > LLS visits re flood mitigation.
- > EPA visit re Licence variations.
- > DRE Annual visit next month.



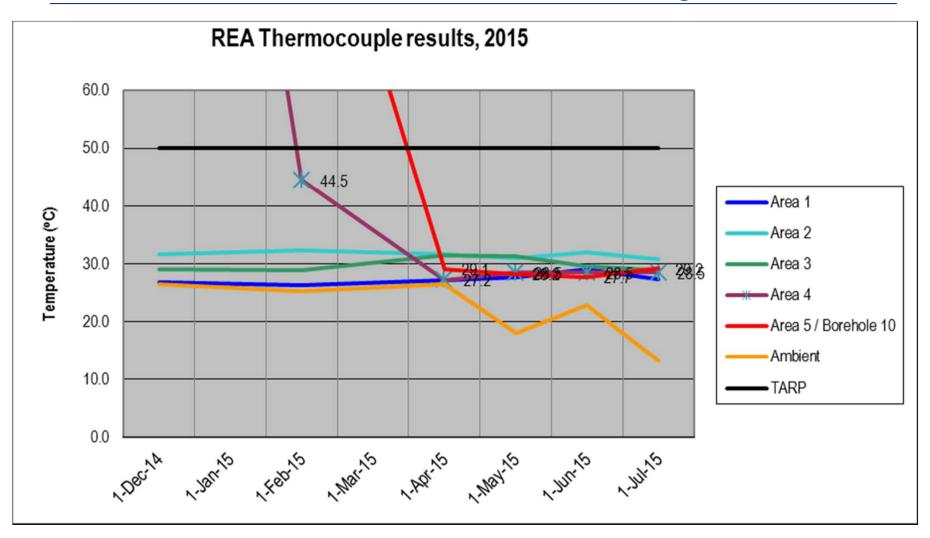


DARTBROOK CARE & MAINTENANCE – Simpson Park relocation





DARTBROOK CARE & MAINTENANCE – REA monitoring issue





DARTBROOK CARE & MAINTENANCE – Heritage Week Celebration



Robert Tickle's book "Kayuga Cemetery"



Honour Boards from Kayuga School"



"Kayuga Cottage" in Heritage Week at Dartbrook



Lonergan Family previously lived at Riverview Cottage



DARTBROOK CARE & MAINTENANCE - Community ACTIVITIES

- Open Day at Riverview Homestead 18/19 April 2015
- Sponsor Aberdeen Highland games.





ACTIONS FROM THE PREVIOUS MINUTES

1. To organise the 2015 meetings.



OTHER GENERAL BUSINESS

• Next Meeting & Communication.

AngloAmerican

Calendar for year 2015 (Australia)

January February March Su Mo Tu We Th Fr Sa Su Mo Tu We Th Fr Sa Su Mo Tu We Th Fr Sa 2 3 2 3 4 5 6 7 2 3 4 5 6 7 8 9 10 9 10 11 12 13 14 9 10 11 12 13 14 11 12 13 14 15 16 17 15 16 17 18 19 20 21 15 16 17 18 19 20 21 22 23 24 25 26 27 28 18 19 20 21 22 23 24 22 23 24 25 26 27 28 25 26 27 28 29 30 31 29 30 31 5: C 13: G 21: € 27: € 4: C 12: Q 19: Q 28: C 8: C 14: C 20: € 27: € May June April Su Mo Tu We Th Fr Sa Su Mo Tu We Th Fr Sa Su Mo Tu We Th Fr Sa 2 3 4 2 3 4 5 6 9 10 11 8 7 8 9 9 10 11 12 13 12 13 14 15 16 17 18 12 13 14 15 16 14 15 16 17 18 19 20 19 20 21 22 23 14 25 17 18 19 20 21 22 23 21 22 23 24 25 26 27 26 27 28 29 30 24 25 26 27 28 29 30 28 29 30 4: C 12: G 19: ■ 28: € 4: C 11: G 18: G 26: C 3: C 10: G 17: @ 24: @ July September August Su Mo Tu We Th Fr Sa Su Mo Tu We Th Fr Sa Su Mo Tu We Th Fr Sa 2 3 4 6 7 8 9 10 11 9 10 11 12 12 13 14 15 16 17 18 9 10 11 12 13 14 15 13 14 15 16 17 18 19 16 17 18 19 20 21 22 19 20 21 22 23 24 25 20 21 22 23 24 25 26 26 27 28 29 30 31 23 24 25 26 27 28 29 27 28 29 30 30 31 2: C 9: G 16: @ 24: @ 31: C 7: Q 15: Q 23: Q 30: C 5: C 13: C 21: C 28: C October November December Su Mo Tu We Th Fr Sa Su Mo Tu We Th Fr Sa Su Mo Tu We Th Fr Sa 2 3 5 6 7 8 9 10 9 10 1 12 13 14 15 16 17 18 19 20 21 13 14 15 16 17 13 14 15 16 17 18 19 23 24 25 26 27 28 18 19 20 21 22 23 24 20 21 22 23 24 25 26

25 26 27 28 29 30 31

5: Q 13: Q 21: Q 27: C

29 30

3: Q 12: Q 19: Q 28: C

Suggested 2015 Meeting dates

Holidays and Observances: 1 Jan New Year's Day 4 Apr Holy Saturday (Many regions) 26 Jan Australia Day 5 Apr Easter Day (All) 2 Mar Labour Day (Western Australia) 6 Apr Easter Monday 9 Mar Labour Day (Victoria) 25 Apr Anzac Day 9 Mar Eight Hours Day (Tasmania) 4 May May Day (Northern Territory) 21 Mar Harmony Day 8 Jun Queen's Birthday (Most regions) 3 Apr Good Friday 28 Sep Queen's Birthday (Western Australia)

5 Oct Labour Day (Many regions) 11 Nov Remembrance Day 24 Dec Christmas Eve 25 Dec Christmas Day 26 Dec Boxing Day 28 Dec Christmas/Boxing Day Holiday 31 Dec New Year's Eve | Common observances | Select: -

Add more holidays/observances: Local holidays | Major Jewish | Major Muslim

27 28 29 30 31

3: C 11: C 19: C 25: C



THANK YOU